

# **Board of Directors' Meeting**

Tuesday, February 7, 2017 1:00 PM







# Four Corners Charter School, Inc.

# **Board of Directors' Meeting**

Tuesday
February 7, 2017 |1:00 p.m.
School District of Osceola County
817 Bill Beck Blvd | Finance Conference Room
Kissimmee, FL 34744



# **Agenda**

# Call to Order Roll Call

# ı. Administrative

• Approval of October 5, 2016 Minutes

# II. CSUSA Reports

- School Progress Report
- Enrollment-Marketing/Staff and Parent Survey Results
- School Event Calendar

# III. New Business

- ESOL/Out of Field Waivers
- Articulation Agreement FCCS and RECS

# ıv. Old Business

- Board Meeting Calendar
- Quotes for Smart TVs

### v. Financials

- CSUSA Quarter 2 Financial Report
- Osceola County Quarter 2 Financial Report

# vi. Public Comments

# vII. Adjournment

■ Next Meeting: TBD ▶

# **Section Cover Page**



l.	ADMINISTRATIVE			
	Appr	oval of Board Minutes		
		Informational For Discussion For Action		

**Notes:** 

# **MEETING MINUTES**

Name of Foundation: Four Corners Charter School, Inc.

Board Meeting: Wednesday, October 5, 2016

School(s): Four Corners Charter School

The minutes of Sunshine Law meetings need not be verbatim transcripts of the meeting. These minutes are a brief summary of the events of the meeting.

Date: Start		End Next Meeting:		Next time:	Prepared by:	
October 5, 2016	10:02 a.m.	11:05 a.m.	February 7, 2017	3:00 p.m.	K. Robertson	
Meeting Location:						
School District of Osceola County, 817 Bill Beck Blvd, Kissimmee, FL 34744						

Attended by:				
Board Members:	Other Attendees:			
Jim Miller, Director	Denise Thompson, Principal, Four Corners Charter School			
Jay Wheeler, Director	Kimberly Linden, Parent Liaison, Four Corners Charter School			
Marc Dodd, Director	Dr. Sonia Esposito, Exec Director-Charter Schools, Osceola School District,			
Kelvin Soto, Director	Osceola County School Board			
	Cherish Benedict, Esq., Assistant Board Attorney			
Absent:	Angela Barner, Sr. Accountant, Osceola School District			
Clarence Thacker, Chairman	Mark Ninah, Business Analyst, Osceola School District			
	Joe Krusick, Auditor, Moss, Krusick & Associates, LLC.			
	Debra Leite, Financial Analyst, CSUSA			
	Kerrian Robertson, Governing Board Manager, CSUSA			

### **CALL TO ORDER**

Pursuant to public notice, the meeting commenced at 10:02 a.m. with a Call to Order by Director Jay Wheeler. Roll call was taken and quorum established.

# I. ADMINISTRATIVE

Approval of September 14, 2016 Minutes

The board reviewed the minutes of the September 14, 2016 meeting.

MOTION: Motion was made by Kelvin Soto and seconded by Marc Dodd to approve the minutes of the September 14, 2016, Four Corners Charter School, Inc. Board Meeting. Motion was approved unanimously. (4-0).

# II. FINANCIALS

Osceola – Audit for FCCS/FCCS Inc.

 Mr. Joe Krusick presented the Audit for Four Corners Charter School, and all questions were answered by Mr. Krusick.

MOTION: Motion was made by Marc Dodd and seconded by Kelvin Soto to approve the audit for Four Corners Charter School as presented to Four Corners Charter School, Inc. Motion was approved unanimously. (4-0).

 Mr. Joe Krusick presented the Board of Director Audit Report, and all questions were answered by Mr. Krusick.

MOTION: Motion was made by Marc Dodd and seconded by Kelvin Soto to approve the audit for Four Corners Charter School, Inc. as presented to Four Corners Charter School, Inc. Motion was approved unanimously. (4-0).

### III. RECESS

• Mr. Wheeler called the meeting to at 15-minute recess at 10:12 a.m. in anticipation of Principal Thompson's arrival, as well as to dismiss Mr. Krusick.

The Board Reconvened at 10:30 a.m. with a Call to Order by Director Jay Wheeler. Roll call was taken and quorum once again established.

### IV. CSUSA REPORTS

# School Progress Report

 Principal Denise Thompson presented the School Progress Report for Four Corners Charter School. All questions were answered by Ms. Thompson.

### School Event Calendar

• The Board Reviewed the school event calendar with Principal Thompson, and all questions were answered by Ms. Thompson.

### V. **NEW BUSINESS**

# School Improvement Plan

- Principal Thompson and Board went into discussion about the school improvement plan.
- The Board would like Principal Thompson to return on February 7, 2017 at the next board meeting with the cost associated with obtaining 40 new Smart TVs which would update technology in the classrooms.

MOTION: Motion was made by Kelvin Soto and seconded by Marc Dodd to approve the Four Corners Charter School Improvement Plan as presented to Four Corners Charter School, Inc. Board Meeting. Motion was approved unanimously. (4-0).

### ESOL/Out of Field Waivers

• Principal Thompson presented the ESOL/Out of Field Waivers for Four Corners Charter School, and all questions were answered by Ms. Thompson.

MOTION: Motion was made by Marc Dodd and seconded by Kelvin Soto to approve the ESOL/Out of Field Waivers for Four Corners Charter School as presented to Four Corners Charter School, Inc. Board Meeting. (See Attachment). Motion was approved unanimously. (4-0).

### VI. OLD BUSINESS

There was no old business

### VII. PUBLIC COMMENTS

There were no Public Comments

Four Corners Charter School, Inc.

VIII. ADJ	OURNMENT
-----------	----------

Board Director, Jay Wheeler adjourned the Four Corners Charter School, Inc. Board Meeting at 11:0!	5
a.m. October 5, 2016.	

	Kelvin Soto, Chairman
Date:	

# **Out of Field Report**

Teacher	Out-of-Field Assignment	Current Certification	Out of Field Assignment Date
Antido, Rina	ESOL	Elementary Education (Grades K-6)	9/1/2016
Apgar, Codi N.	ESOL	Elementary Education (Grades K-6)	8/1/2016
Betts, Marie	ESOL	Temp. Cert. Elem. Education (Grades K-6	8/3/2015
Blanchette, Brittany	ESOL	Elementary Education (Grades K-6)	11/9/2015
Brown, Terria	ESOL	Temp. Cert. Pre-K - Primary	8/3/2015
Cameron, Sasha	ESOL	Pre-K Primary, ESE K-12	3/9/2016
Carter, Deborah	ESOL	Elementary Education (Grades K-6)	10/1/2015
Closs, Caroline	ESOL	Elementary Education (Grades K-6)	
Dettloff, Kortney	ESOL		
Dupont, Erica	ESOL	Elementary Education (Grades K-6)	7/26/2016
Haigh, Alissa	ESOL		
Levine, Briana	ESOL	Elementary Education (Grades K-6)	7/25/2016
Luna, Martha P.	ESOL	Elementary Education (Grades K-6)	8/8/2016
Marchese, Emily	ESOL	Elementary Education (Grades K-6)	9/6/2016
Nickless, Annabelle	ESOL	Pre-K Primary	
Novoa Rivera, Farah	ESOL		
Octive, Christina	ESOL	Pre-K Primary	9/9/2015
Rodriguez, Evy	ESOL	Elementary Education (Grades K-6)	9/1/2016
Shelton, Steven J.	ESOL	Elementary Education (Grades K-6)	7/25/2016
Sullivan, Daniel	ESOL	Elementary Education (Grades K-6)	7/26/2016
Sulyk, Jennifer	ESOL	Elementary Education (Grades K-6), ESE	9/16/2016
Vil,Emmanuelle	ESOL	Elementary Education (Grades K-6)	8/3/2015
Charter School Name	Four Corners Charter Scholl (0863)	Board Meeting Date	Setp. 9, 2016

# **Section Cover Page**



# II. CSUSA REPORT

School Progress Report Enrollment/Staff and Parent Survey Results

**⊠** Informational

☐ For Discussion

☐ For Action

**Notes:** 

est. 2006			Fou	r Corners	(Eleme	entary)	Charter :	School':	s Progres	s Repor	t	Last Updated: February 3, 2017	
FCCC			His	storical P	erforma	erformance		Current Year Performa		nce & Goals	Updates:		
	FCCS		2014-2015			2015-2016			2016-2017				Q2 Fund Balance
			K-5			K-5			K-5			Fall Staff & Parent Survey     January Enrollment	
Profile	% FRL		64%			67%		Goals			Goals	• January Enrollment	
Pro	0/ 11:		<b>∠ E</b> 0/								Governing Board		
	% Minority		65%			67%						Four Corners Charter School, Inc.	
i.	School Grade	:hool Grade				С					Α	·	
Account.	Reading/ELA		63%		55%					61%	Legends		
e Ac	Mathematics		60%								55%	% of students proficient based on	
State,	Science		48%			51% 45%					51%	the state accountability exam	
		Fall	Winter	Spring	Fall		r Spring	Fall	Winter	Spring		NWEA Achievement	
υ			VIII (	JPI III S	26%		JPI IIIS			5pg		% at Spring Target	
enc		37%	52%	65%		39%	60%	25%			64%	% at Seasonal Target	
Excellence	Reading	27%	12%		36%	16%		31%			0470	% Not on Grade Level	
υ Ε	Achievement	36%	36%	35%	38%	45%	40%	43%				— 50th Percentile -	
emi	Reading											National Norm	
Academic	Growth		54%	53%	55%	43%	51%	47%			70%	NWEA Growth	
∢ ź		19%			11%	200/		11%				>75% Above Norm	
		30%	35%	59%	44%	28% 24%	<b>56</b> %	37%				50-74% Above Norm	
	Mathematics . Achievement	-	16%	440/							62%	25-49% Below Norm	
	Achievement	51%	49%	41%	46%	48%	44%	51%				<25% Below Norm % of students meeting the	
	Mathematics						To the second					average or normative growth	
	Growth		54%	66%	58%	49%	51%	44%			73%	targets	
		1,050			1,057			1,057	1,057	1,057		Enrollment	
	Enrollment	1,07	72	1,073	1,06	.1	1,057	1,008	1,003	000	]	Meeting Target	
_		1,07	, <u>Z</u>	1,073	1,00	) [	1,057	1,000	1,003	999	1,057	Near Target	
Growth		Oct Feb		Feb	Oct		Feb	Nov	Dec	Jan		Not Meeting Target	
- Gr	Wait List						27	21	27		Wait List: number of applicants		
	Wait List	Wait List						27 21 27		21		sitting for over-enrolled grades and/or greater than the number of available	
										seats			
	Cumulativa		Ċ <b>7</b> 42 2	70	Ċ	1 201 0	16.6		:1 012 0 <del>-</del>	7.6			
Ith ance	Budgeted	Cumulative \$712,379  Budgeted (\$379,232)			\$1,281,066 (\$264,655)			\$1,813,876 \$126,139			Fund Balance		
Hea Bala	Actual		(\$91,63		(\$264,655) \$553,514		Q2 \$225,668 *		\$126,139	Favorable to Budget			
Financial Health Fund Balance	Variance		\$287,6	01		\$818,16	69		\$99,529	)		* Forecasted	
nan F	Variance		<b>4207,0</b>			<b>7010,1</b>			4,,,,,,,			Forecasted	
Œ													
		F	all	Spring	Fa	ıll	Spring	Fa	II S	pring			
e i		Q	<b>7</b> %	96%	93		90%	91		7 5	92%	Survey Results	
<u>l</u> en	Marzano 21 (S		3%	81%	69		56%	53			76%	TA %	
xce	Parent Loyalt	y 9	<b>7</b> %	96%	89	1%	89%	91	%		91%	SA %	
Culture of Excellence	(P	6	8%	62%	42	.%	44%	42	%		74%		
ure	Staff Loyalty (S		7%	97%	89		92%	89			94%	TA =Total Agree SA = Strongly Agree	
grift		0	6%	78%	72		58%	44			80%		
	Workforce Engagement (S		6% 5%	98% 81%	92 67		92% 56%	89 51			94% 70%	SA Above 40%	
_ o							30%					SA 30-40%	
<b>Operational</b> <b>Performance</b>	Safe/Orderly Environment (P		6% 9%	97% 51%	91 40		N/A	93 42			94% 60%	N/A	
erat	School Leve		5%	95%	89		89%	91			91%	S = Staff Survey	
Op	Factors (P		<b>4</b> %	48%	36		35%	39			58%	P = Parent Survey	
			3%	16%	26	%	25%	26	%		>25%	% = Rate	
	Parent Response %		.9	37	415		79%	77			>25% >50%	% = Rate Page 9 of 56 # = Count	
Staff Response # %		o Z	. 7	37	41,	70	17/0	11	70		- JU/0		

# FCCS 2016-17 School Specific Initiatives

Initiatives	KIOs
Increase instructional minutes for lowest 25% in Reading, Math & Science	To increase Learning Gains – ELA & Math To increase Proficiency – ELA, Math & Science
Provide small group instruction for all level 1 & 2 students utilizing Voyager to improve math fluency	To increase Proficiency - Math
Utilize other instructional software programs such as TTM, Reading Plus & Lexia with fidelity	To increase Proficiency – ELA, Math & Science
Expand tutoring for before and after school as well embedded time within the school day	To increase Learning Gains – ELA & Math
Implement monthly staff and student recognition programs to build a positive culture	To increase Staff & Student Loyalty & Staff Workforce Engagement
Effective implementation of CHALK program	To increase Teacher Effectiveness
Develop a Substitute Teacher University	To increase Teacher Effectiveness and Staff workforce Engagement



The Four Corners Charter Schools, Inc.
Enrollment Updates
Fall 2016-2017 Parent & Staff Survey Results



# Agenda

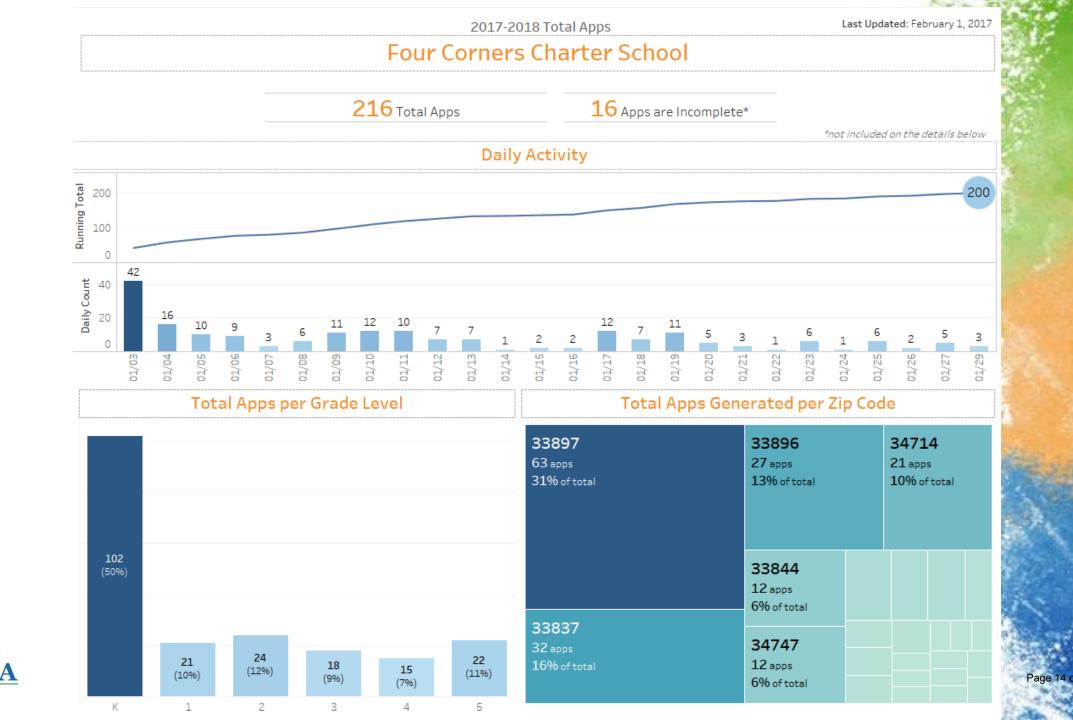
- Enrollment
  - Timeline
  - Updates
- Marketing Update
- Staff Survey
  - Participation rate
  - Results
- Parent Survey
  - Participation rate
  - Results





# Enrollment





# **Enrollment Timeline**



# Marketing Update





# Level Based Marketing Approach

- CSUSA implemented a level based marketing approach for schools, determined by enrollment gaps/needs
- Levels range from 0 to 3, based on the following criteria:
  - Level 0 fully enrolled or over enrolled schools
  - Level 1 missed enrollment by less than 50 students
  - Level 2 missed enrollment by 50 to 100 students
  - Level 3 missed enrollment by more than 100 students or have other challenges
- Four Corners Elementary School ranks as a Level 2 School





# Level 2 Marketing Approach

MISSED ENROLLMENT BY 50 to 100 STUDENTS

- TV Campaign
- Advertising for information sessions through Facebook Ads and **Direct Mail**
- In-school listening events targeted to recommitted parents/current parents – 1x per month
- Monthly email marketing to current and wait listed parents
- Digital and Social Media Campaigns
- Regularly scheduled communication with prospective families through ACE
- **Community Outreach Events**





Direct mail campaign examples

# **CSUSA Marketing Initiatives Update**

- 1. Upgrading information systems to track effectiveness of marketing tactics:
  - Media & Direct Mail Tracking
  - Google Analytics
  - Facebook Analytics & Insights
- 2. Implement a new Digital and Social Media Marketing Strategy:
  - Deliver presence that provides relevant (local) information that supports the needs of our families (new and active)
  - Create two-way customer centric dialogue via social media
  - Optimize outlets (Facebook, Instagram, YouTube, Pinterest)
  - Reviewing opportunities to leverage Education Portal Sites e.g. GreatSchools.org
- 3. Training at School and Regional levels to support both grass roots and community outreach marketing efforts





# Fall 2016-2017 Staff Survey Results



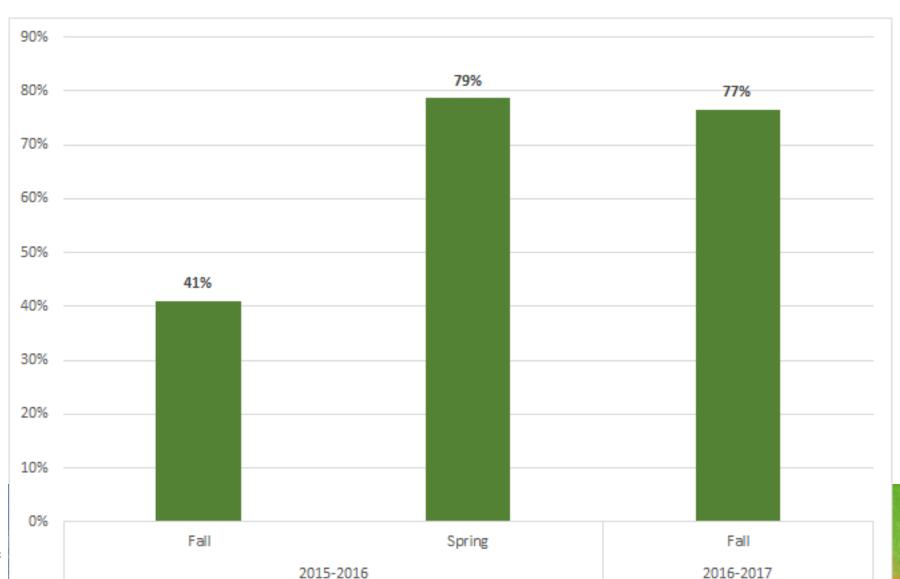


# Staff Survey Participation Rate





# Comparison: Fall and Spring 2015-16 & Fall 2016-17





# Staff Survey Results







Disagree %

Agree %

Somewhat Disagree %

Somewhat Agree %

Strongly Agree %

Total Agree Avg
Strongly Agree Avg

# Opportunities For growth





# Strongly Agree responses less than 60%

# FCCS - Total Agree % & Strongly Agree % Results by Question

		15-16 Spring	16-17 Fall
Workforce Engagement	I have the materials and equipment I need to do my work right.	83% 40%	80% 31%
	Students in this school are honest.	92% 38%	84% 35%
	Students in this school show respect for others.	85% <b>36%</b>	86% 37%
	Students in this school demonstrate self-control.	87% <b>41</b> %	86% 27%
	Students in this school demonstrate a hard work ethic.	87% <b>41</b> %	84% 35%
Character	Students in this school demonstrate responsibility.	8796 4496	84% 33%
Education	Students in this school demonstrate commitment.	95% <b>47</b> %	84% 33%
	Students in this school demonstrate patriotism.	92% <b>45</b> %	82% 35%
	Students in this school demonstrate cooperation.	90% <b>41</b> %	92% 35%
	Students in this school demonstrate a desire to positively change their world.	87% <b>41%</b>	88% 33%
	Students in this school demonstrate a respect for authority.	79% 38%	82% 31%

- The number on top is Total Agree %
- The number on the bottom is Strongly Agree%
- Conditional formatting is based on Strongly Agree %





# Top Results



# Strongly Agree responses greater than 40%

# FCCS - Total Agree % & Strongly Agree % Results by Question

		15-16 Spring	16-17 Fall
Workforce	There is someone at work who encourages my development.	95% <b>59</b> %	90% <b>61</b> %
Engagement	I have a good friend at work.	97% <b>69</b> %	92% <b>61</b> %
9. Ideas/Beliefs	Our school administration speaks with conviction about the higher meaning and purpose of our work.	98% <b>65</b> %	96% <b>62</b> %
17. Outreach	Our school administration is an excellent representative and spokesperson for our school.	92% 65%	94% <b>62</b> %

- The number on top is Total Agree %
- The number on the bottom is Strongly Agree%
- Conditional formatting is based on Strongly Agree %





# Parent Survey Results



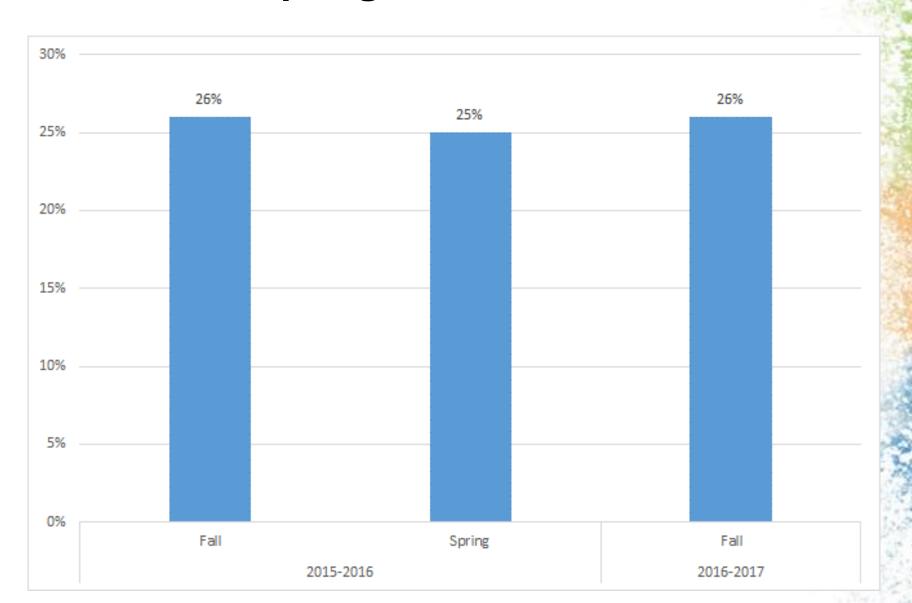


# Parent Survey Participation Rate





# Comparison: Fall and Spring 2015-16 & Fall 2016-17

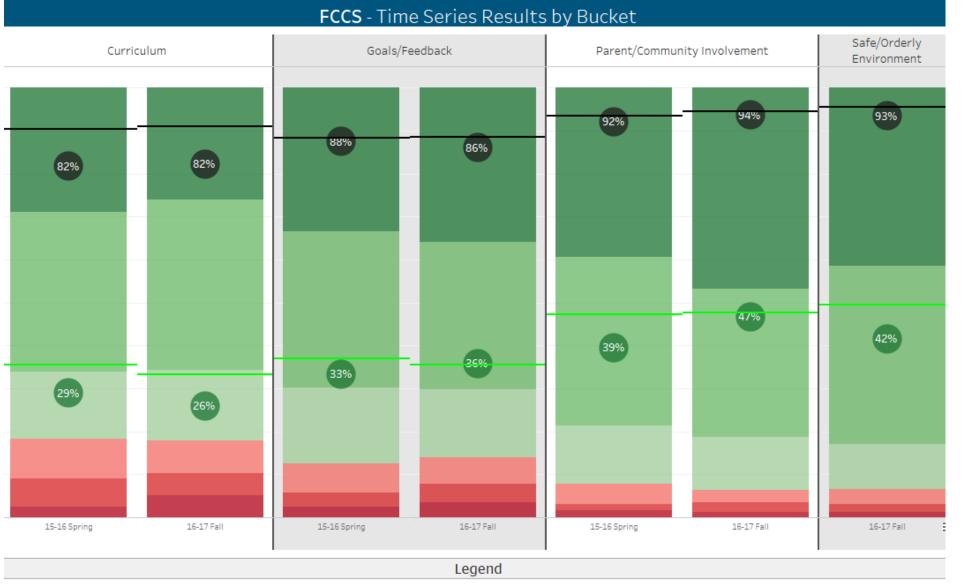




# Parent Survey Results









Safe & Orderly Environment is not reported in the 2015-2016 Spring administration due to a link error in the survey administration platform. For that reason, School Level Factors could not be calculated.

Strongly Agree %

Agree %

Somewhat Agree %

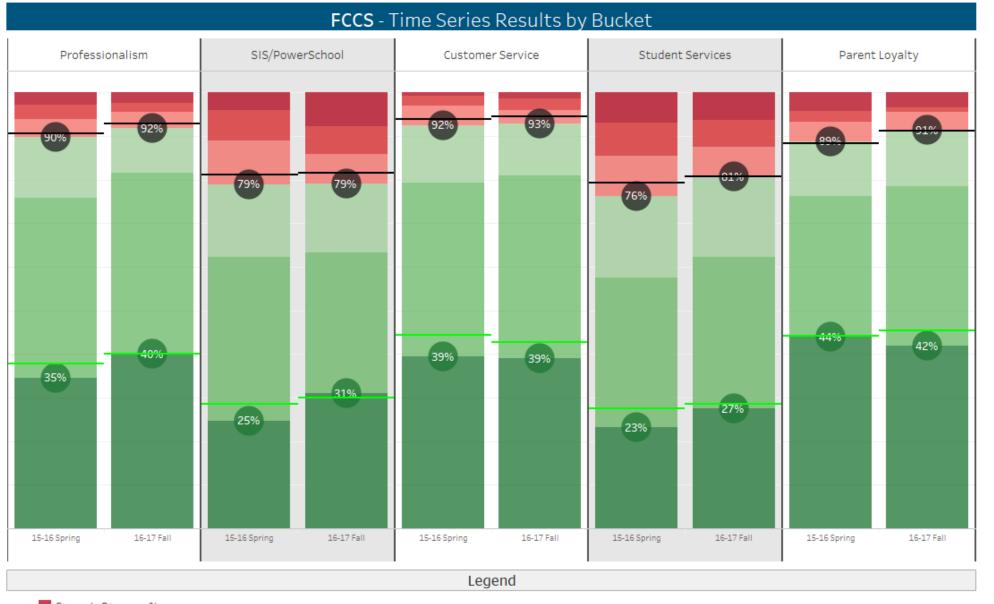
Somewhat Disagree %

Disagree %

Strongly Disagree %

CSUSA Total Agree Avg
CSUSA Strongly Agree Avg

Total Agree %







# <u>UPCOMING EVENTS</u> <u>Elementary School</u>

January 19, 2017

January 20, 2017	Family Science Night
February 2017	Kindergarten Awards 8:30 am
February 2, 2017	First Grade Awards 9:05 am
	Second Grade Awards 9:35 am
	Second Grade Awards 5.55 d.m.
February 3, 2017	Third Grade Awards 8:30 am
1 ebidaiy 3, 2017	Fourth Grade Awards 9:05 am
	Fifth Grade Awards 9:35 am
February 9, 2017	Parent Night 4:30-6:30 pm
February 14, 2017	5 <sup>th</sup> Grade Dance
February 17, 2017	No School Rodeo Day
March 2017	
March 2, 2017	FCCS Spirit Night Amway Arena 7pm-10pm
March 22-31	Book Fair
Widicii 22 31	
April 2017	Spring Photos
April 4, 2017	Kite Festival
April 7 2017	1st Grade Sea World
April 14, 2017	PTC Meeting 6pm
April 18, 2017	2 <sup>nd</sup> Grade Brevard Zoo
April 21, 2017	Little Mermaid Jr
April 27-28	
May 2017	ard Constanting
May 5, 2017	3 <sup>rd</sup> Grade Epcot
May 9, 2017	PTC Meeting 6pm 5 <sup>th</sup> Grade Universal
May 12, 2017	4 <sup>th</sup> Grade St. Augustine
May 17, 2017	5 <sup>th</sup> Grade Graduation 11:30am at Upper School
May 22, 2017	Kindergarten Graduation 8:30am-10:00am Session One
May 23, 2017	Kindergarten Graduation 1030am-12(noon) Session Two
NA 24 2017	End Of Year Recital 2 <sup>nd</sup> Grade
May 24, 2017	No School Memorial Day
May 29, 2017	Last Day for Students
May 30, 2017	Last Day 101 Students

<sup>\*\*</sup>Times and dates are subject to change. If they do, we will notify you as soon as possible\*\*

# **Section Cover Page**



**III. NEW BUSINESS** 

**ESOL/Out of Field Waivers** 

☐ Informational

**☒** For Discussion

**⊠** For Action

**Notes:** 



**Out of Field Report** 

	Out of Field N	sport	
Teacher	Out-of-Field Assignment	Current Certification	Out of Field Assignment Date
Antido, Rina	ESOL	Elementary Education (Grades K-6)	9/1/2016
Apgar, Codi N.	ESOL	Elementary Education (Grades K-6)	8/1/2016
Ausua, Carol	ESOL	Elementary Education (Grades K-6)	
Betts, Marie	ESOL	Temp. Cert. Elem. Education (Grades K-6	8/3/2015
Blanchette, Brittany	ESOL	Elementary Education (Grades K-6)	11/9/2015
Brown, Terria	ESOL	Temp. Cert. Pre-K - Primary	8/3/2015
Levine, Briana	ESOL	Elementary Education (Grades K-6)	7/25/2016
Luna, Martha P.	ESOL	Elementary Education (Grades K-6)	8/8/2016
Marchese, Emily	ESOL	Elementary Education (Grades K-6)	9/6/2016
Rodriguez, Evy	ESOL	Elementary Education (Grades K-6)	9/1/2016
Shelton, Steven J.	ESOL	Elementary Education (Grades K-6)	7/25/2016
Sullivan, Daniel	ESOL	Elementary Education (Grades K-6)	7/26/2016
Sulyk, Jennifer	ESOL	Elementary Education (Grades K-6), ESE	



# **III. NEW BUSINESS**

**Articulation Agreement** 

☐ Informational

**☒** For Discussion

**⊠** For Action

### ARTICULATION AGREEMENT

THIS ARTICULATION AGREEMENT ("Agreement") is made and entered into as of the day of house, 2016, between FOUR CORNERS CHARTER SCHOOL, INC., a Florida not-for-profit corporation ("FCCS"), and RENNAISSANCE CHARTER SCHOOL, INC., a Florida non-profit corporation ("RECS"), collectively" the Parties".

### RECITALS

WHEREAS, FCCS holds the Charter granted by Osceola County School Board for the Four Corners Charter School, a charter school for kindergarten through fifth grade that is located at 9100 Teacher Lane, Davenport, FL 33837 (the "Charter School") pursuant to Florida Statutes, Section 1002.33;

WHEREAS, RECS holds the Charter granted by Osceola County School Board for Renaissance Charter School at Osceola, a charter school for sixth through eighth grade located at 9160 Bella Citta Blvd, Davenport, FL 33896 (the "Charter Middle School") pursuant to Florida Statutes, Section 1002.33; and

WHEREAS, the Parties are seeking to create a K-12 feeder system and desire to provide enrollment transition from the Charter School to the Charter Middle School; and

WHEREAS, Florida Statutes 1002.33(10) permits Florida charter schools to establish an enrollment process that provides enrollment preference to students articulating from one charter school to another pursuant to an articulation agreement between the charter schools; and

WHEREAS, the Parties desire to enter into this Articulation Agreement to provide Charter School students enrollment preference at the Charter Middle School.

**NOW, THEREFORE**, for mutual and valuable consideration, the receipt and adequacy of which is hereby acknowledged, the parties agree as follows:

- 1. <u>Recitals</u>. The recitals set forth above are true and correct and are incorporated herein by reference.
- 2. <u>Term and Termination.</u> The term of this Agreement shall be effective beginning and shall renew automatically and remain effective from year to year so long as both FCCS and RECS have Charter Agreements in effect with Osceola County Public for the Schools. Either party may terminate this Agreement by providing written notice to the other party not less than 90 days prior to the start of school each year.

- 3. <u>First Year.</u> During the initial year of operation 2015-2016 the Charter Middle School shall give enrollment preference to any student in grades 5<sup>th</sup> 8<sup>th</sup> that are currently enrolled at Charter School during the 2014-2015 school year.
- 4. Enrollment Preference. Charter Middle School shall give enrollment preference to any student enrolled at Charter School who successfully completes the fifth grade and is eligible to progress to sixth grade, regardless of race, color, national and ethnic origin, religion or gender. Charter Middle school shall process applications for enrollment on the basis of the following enrollment preference order:
  - i. Siblings of students attending or children of employees of Charter Middle School:
  - ii. Students articulating from Charter School to Charter Middle School.
- 2. Articulation Coordination. FCCS and RECS shall work cooperatively to provide a smooth transition for students articulating from Charter School to Charter Middle School. The Administrative and Teaching Staffs at each school shall establish a cooperative relationship to ensure that the curricula and education programs implemented at each school prepares students for a seamless progression across middle to high school grades.
- 3. **Entire Agreement.** This Agreement represents the entire understanding and agreement between the parties with respect to the subject matter hereof.
- 4. <u>Assignments.</u> No party shall assign its rights or obligations hereunder without the prior written consent of the other party to this Agreement.
- 5. <u>Counterparts.</u> This Agreement may be executed in any number of counterparts, each of which shall be deemed an original, and all of which together shall constitute one and the same instrument.

[SIGNATURES APPEAR ON THE NEXT PAGE]

IN WITNESS WHEREOF, the parties have executed this Agreement effective as of the date designated above.

WITNESSES:	FOUR CORNERS CHARTER SCHOOL, INC.
_ 10-20-0	By:Name:
	Title:
WITNESSES:	RENAISSANCE CHARTER SCHOOL, INC.
Rido Wegnen	By: 12m Haike
2	Title: Charman

FCCS/RECS articulation agt



# IV. OLD BUSINESS

**Board Meeting Calendar** 

☐ Informational

**☒** For Discussion

**⊠** For Action

# Calendar 2016-2017 Meeti

## Four Corners Charter School Board Proposed Meeting Calendar 2016-2017 DRAFT

### **August 2016:**

- 1st Tuesday 2nd
- School District of Osceola County
- 2:30 p.m.

### September 2016:

- 2<sup>nd</sup> Wednesday 14<sup>th</sup>
- Four Corners Charter School
- 10:00 a.m.

### October 2016:

- 1st Wednesday 5th
- School District of Osceola County
- 10:00 a.m.

November 2016: No Meeting December 2016: No Meeting January 2017: No Meeting

### February 2017:

- 1st Tuesday 7th
- School District of Osceola County
- 3:00 p.m.

### Suggested Meeting dates below for the 2017 school year.

### March 2017:

- 1st Tuesday 7th
- 1st Wednesday 8th

### **April 2017:**

- 1st Tuesday 4th
- 1st Wednesday 5th

### May 2017:

- 1st Tuesday 2nd
- 1st Wednesday 3rd

### June 2017:

- 1st Tuesday 6th
- 1st Wednesday 7th

\*dates subject to change \*Minimum of 4 board meetings required



# IV. OLD BUSINESS

**Quotes for Smart TVs** 

- ☐ Informational
- **☒** For Discussion
- **⊠** For Action



### **CONFIDENTIAL PRODUCT QUOTATION**

5910 Breckenridge Parkway, Suite H Tampa, FL 33610 - Phone 813-886-5252 - Fax 813-884-4145 - www.whitlock.com									
Name	Louis Delgado	Date	12/22/2016						
Company	Charter Schools USA	Valid Period	Thirty (30) days						
Address 1	Four Cornersd Charter School	Freight Terms	FOB Dest., Ppd & Allow						
		Payment Terms -							
Address 2	9100 Teacher Ln,	Pricing is based on payment via check, ACH or wire transfer	See Terms						
City, State, Zip	Davenport, FL 33897	Quote ID	52582						
Phone	(407) 787-4300	Account Executive	Sara Cooper						
ax		Account Executive Cell Phone	727-389-9022						
Cell		Account Executive Email	coopers@whitlock.com						
E-Mail	Idelgado@charterschoolsusa.com								

BOX S	SALE - N	o Labor				
Item	Qty	Manufacturer	Model	Description	Price	Total
Equipr	nent					
1	50	SMART	SPNL-6065-v2	SMART Board 6065 interactive flat panel	3,799.00	189,950.00
2	50	SMART	EWY3-SPNL-6065	SMART Board 6065 Interactive Flat Panel 3 year warranty extension	199.00	9,950.00
19					-	-
20				***Smart Map-E-40006844 pricing - ship to school	-	-
				Equipment Total		199,900.00

Equipment Total	199,900.00
Freight Charges with Liftgate Delivery	6,011.84
Sub Total	205,911.84
Estimated Sales Taxes (If Applicable)	-
Sales Tax Rate (0%)	-
Total Equipment (Inclusive of Taxes)	205,911.84

### **Client Acceptance**

With your signature below, you hereby authorize Whitlock to order the above listed equipment on your behalf and agree to pay the charges listed herein.

Signature:	Print Name:
Title/Position:	Date:

### This quotation is subject to the following terms:

All products will be subject solely to the manufacturers' limited warranties, if any, which will transfer to Buyer. No other representation, warranty, or guarantee, express or implied, is included in this quotation including implied warranties of fitness for a particular purpose or merchantability. In no event shall Whitlock be liable to Buyer for any special, indirect, consequential, incidental, or punitive damages.

The pricing included in this quotation is based on payment in advance via check or wire transfer. Buyer agrees to pay a finance charge equal to 1½% per month on all amounts due to Whitlock for any reason. In the event that Whitlock employs an attorney to collect unpaid amounts, Buyer agrees to pay all reasonable legal fees and other costs incurred by Whitlock in such action.

Any product that is ordered from Whitlock may be cancelled or returned only at the discretion of Whitlock. Any cancellation or return authorized by Whitlock will be subject to restocking fees, return freight costs, and handling charges.

Title and risk of loss or damage to products shall pass to Buyer upon delivery to Buyer's designated delivery site.

Whittock will use its best efforts to deliver product as requested by Buyer. Shipping dates are estimated only and Whitlock cannot be responsible for any delays due to causes beyond its reasonable control.



Signature Products, Inc. 230 Springview Commerce Dr, #300 DeBary, FL 32713

PH: 407-299-0896 FX: 407-299-0985

# Quotation

Date	Quote#
1/2/2017	5997

Four Corners Charter School 800 Corporate Dr. Suite 700 Ft. Lauderdale, FL 33334

407-787-4300

Ship-To Address

Four Corners Charter School 9100 Teacher Lane Davenport, FL 33897-6212

	Rep Ship			Via Te			erms Re		quested By	
		Cert Our Tr		ruck	Net 3		30 Days G Sc		tland/Andrew	
Item		Descriptio n		Colo r/Fin	ish	Qty	Your	Pric e	Total	
	Existing School P	anel Installation								
SF650	Peerless - SmartM		Mount for	Black		50		67.00	3,350.00	
	Flat-Panel TVs - l									
39707	Ingram-Micro HD ALUMINUM SIN					50		59.00	2,950.00	
28103	C2G USB 2.0 A/I					50		9.20	460.00	
NS-HG08505	Insignia™ - 8'HD					100		6.65	665.00	
Installation Svc	Installation Service each Panel. Dunr in this price. Dun DUMPSTER prov	nage removal is Nonage will be mov	OT included ed to			50		210.00	10,500.00	
					Su	btotal			\$17,925.00	
					Sa	les Ta	ax (0.0	0%)	\$0.00	
***To place or	der, please s	sign below	and retu	rn***	To	otal			\$17,925.00	
PRINT:SIGN:						- If	placing ne, iten	g the ord	E: d for 15 days. der after that reight charges e requoted.	



# V. FINANCIALS

**CSUSA – Quarter 2 Financial Report** 

☐ Informational

**☒** For Discussion

**⊠** For Action

### Four Corners Charter Schools Actual vs. Budget vs. Forecast Variance Analysis For the Period Ended 12/31/2016

	YTD Actual	YTD Budget	Variance	% Variance	\$ YTD Effect	Explanation (15% and \$2,000)	Annual Forecast	Annual Budget	Variance	% Variance	\$ Annual Effect
		5			11B Elicet	(15 / v and \$2,000)		Ü			Effect
ENROLLMENT (per school's record)	1,009	1,057	(48)	-5%			1,015	1,057	(42)	-4%	
ENROLLMENT (per funding source)	1,017	1,057	(40)	-4%			1,015	1,057	(42)	-4%	
RATE PER STUDENT	\$ 6,577	\$ 6,590	\$ (13)	0%	(164,723)		\$ 6,577 \$	6,590	(13)	0% \$	(289,975
REVENUES											
Earned Capitation											
State/Local Per Student Funding	\$ 3,327,248	\$ 3,482,824	\$ (155,576)	-4%			\$ 6,675,645 \$	6,965,630	(289,985)	-4%	
Florida Teacher Lead Program	11,124	-	11,124	100%			11,124	-	11,124	100%	
School Recognition Bonus	-	-	-	0%			-	103,919	(103,919)	-100%	
Capital Outlay Funding	150,534	161,911	(11,377)	-7%			284,235	321,159	(36,924)	-11%	
Capital Outlay Class Size Reduction	-	-	-	0%			-	-	-	0%	
District Fee Refund [>250 students]	124,798	53,182	71,616	135%			251,570	106,363	145,207	137%	
<b>Total Earned Capitation</b>	3,613,704	3,697,917	(84,213)	-2%			7,222,574	7,497,071	(274,497)	-4%	
Before and Aftercare Revenue	83,893	59,798	24,095	40%			144,921	140,363	4,558	3%	
Miscellaneous Income	25,111	-	25,111	100%			72,163	72,163	-	0%	
TOTAL REVENUES	3,722,708	3,757,715	(35,007)	-1%			7,439,658	7,709,597	(269,939)	-4%	
EXPENSES											
Cost of Compensation											
School Leadership	61,393	73,986	12,593	17%			122,840	150,636	27,796	18%	
Administrative	37,044	46,764	9,720	21%			76,501	97,667	21,166	22%	
Teachers	766,602	925,959	159,357	17%			1,723,505	2,114,350	390,845	18%	
ESE/Special Education	13,766	19,388	5,622	29%			35,310	43,301	7,991	18%	
Resource Teachers	36,048	31,858	(4,190)	-13%			80,479	71,110	(9,369)	-13%	
Other Support	33,959	51,656	(33,959)	-100%			90,463	71,110	(90,463)	-100%	
IT Support	13,298	10,152	(3,146)	-31%			30,797	20,304	(10,493)	-52%	
Substitute Teachers	225,342	10,132	(225,342)	-100%			471,940	72,800	(399,140)	-548%	
Aides - Instructional	36,412	43,347	6,935	16%			79,619	86,694	7,075	8%	
Other Support/Aides	12,841	26,763	13,922	52%			30,154	58,878	28,724	49%	
Aftercare	33,730	28,596	(5,134)	-18%			63,364	68,771	5,407	8%	
Nurse	9,652	8,154	(1,498)	-18%			21,319	18,290	(3,029)	-17%	
Plant Operations	12,704	12,501	(203)	-2%			25,579	25,452	(127)	0%	
Tutoring	861		(861)	-100%			25,142	25,142	-	0%	
Bonuses	13,719	82,642	68,923	83%			13,719	171,420	157,701	92%	
Stipends	11,354	7,720	(3,634)	-47%			25,000	25,000		0%	
Contracted SPED - Instruction	690	-	(690)	-100%			690	-	(690)	-100%	
Total Taxes & Benefits	236,904	236,714	(190)	0%			482,894	508,020	25,126	5%	
Total Cost of Compensation	1,556,319	1,554,544	(1,775)	0%			3,399,315	3,557,835	158,520	4%	
Professional Services											
Legal Fees	1,089	813	(276)	-34%			2,000	2,000	-	0%	
Accounting Services - Audit	10,900	11,200	300	3%			11,500	11,500	-	0%	
Outside Staff Development	535	3,042	2,507	82%			4,115	4,115	-	0%	
Support Center General Overhead	526,809	522,423	(4,386)	-1%			544,844	1,044,844	500,000	48%	
Computer Service Fees	49,226	48,696	(530)	-1%			94,452	97,392	2,940	3%	

### Four Corners Charter Schools Actual vs. Budget vs. Forecast Variance Analysis For the Period Ended 12/31/2016

	YTD	YTD		%	\$	Explanation	Annual	Annual		%	\$ Annual
	Actual	Budget	Variance	Variance	YTD Effect	(15% and \$2,000)	Forecast	Budget	Variance	Variance	Effect
ECtC-h1 Bd					TTD Effect	(10 / 0 and \$2,000)					Zireet
Fee:County School Board	165,905	69,657	(96,248)	-138%			333,783	139,313	(194,470)	-140%	
Professional Fees - Other	575	839	264	31%			3,000	3,000	(10.050)	0%	
Advertising/Marketing Exp	5,626	-	(5,626)	-100%			14,860	4,000	(10,860)	-272%	
Staff Recruitment	58	725	667	92%			925	925	-	0%	
Total Professional Services	760,723	657,395	(103,328)	-16%			1,009,479	1,307,089	297,610	23%	
Vendor Services											
Contracted Pupil Transportation	39,517	34,681	(4,836)	-14%			77,792	76,299	(1,493)	-2%	
Extra-Curricular Activity Events	-	1,000	1,000	100%			2,000	2,000	-	0%	
Background / Finger Printing	1,148	905	(243)	-27%			4,829	4,829	-	0%	
Drug Testing Fees	-	-	_	0%			60	60	-	0%	
Licenses & Permits	220	270	50	19%			655	655	_	0%	
Bank Charges & Loan Fees	2,291	2,533	242	10%			4,499	4,248	(251)	-6%	
Contracted SPED - Non Instruction	_	_	_	0%			1,000	1,000		0%	
Contracted Custodial Services	111,672	111,672	_	0%			223,343	223,343	_	0%	
Total Vendor Services	154,848	151,061	(3,787)	-3%			314,178	312,434	(1,744)	-1%	
A Justici de di Construe											
Administrative Expenses Travel / Auto / Meals / Lodging/Airfare	3,302	3,201	(101)	-3%			8,229	9,866	1,637	17%	
Business Expense - Other	119	300	181	60%			500	500	-	0%	
Dues & Subscriptions	1,081	1,471	390	27%			1,750	2,471	721	29%	
_	1,001	8,530	8,530	100%			4,000	10,000	6,000	60%	
Printing & Copying	14 104										
Office Supplies	14,184 12	5,716	(8,468)	-148% -100%			15,776 300	10,500	(5,276)	-50% 0%	
Supplies - Aftercare	1,054	160	(12) (885)					300 500	(554)		
Medical Supplies	1,054	169	(883)	-524%			1,054		(554)	-111%	
In-house Food Service	-	-	-	0% 0%			500 500	500	-	0%	
In-house Food Service - Aftercare	-	-	-					500	-	0%	
Food Service - Paper & Smallwares	-	-	-	0%			100	100	-	0%	
Bad Debt Expense	342	160	(182)	-114%			342	160	(182)	-114%	
Total Administrative Services	20,094	19,547	(547)	-3%			33,051	35,397	2,346	7%	
Instruction Expense											
Textbooks	30,697	115,401	84,704	73%			100,401	115,401	15,000	13%	
Instructional Licenses	66,606	56,169	(10,437)	-19%			66,606	56,169	(10,437)	-19%	
Consumable Instr. Supplies & EquipStudents	46,174	115,030	68,856	60%			100,030	115,030	15,000	13%	
Consumable Instr. Supplies & EquipTeachers	11,580	21,000	9,420	45%			14,000	21,000	7,000	33%	
Library & Reference Books	-	-	_	0%			1,000	1,000	-	0%	
Testing Materials	584	1,208	624	52%			20,000	20,000	-	0%	
Instructional Supplies - Florida Lead Teacher Progra	11,124	-	(11,124)	-100%			11,124	_	(11,124)	-100%	
Total Instruction Expense	166,765	308,808	142,043	46%			313,161	328,600	15,439	5%	
Other Operating Expenses											
Telephone/Internet/Cable/Satellite	77,583	25,246	(52,337)	-207%			133,959	106,113	(27,846)	-26%	
Postage & Express Mail	39	756	717	95%			1,015	1,015	(27,040)	-20%	
Electricity & Natural Gas	87,574	83,607	(3,967)	-5%			179,374	167,215	(12,159)	-7%	
Water & Sewer	9,909	10,715	(3,967)	-5% 8%			21,568	21,430	(12,139)	-1% -1%	
			000						(138)		
Waste Disposal	27,410	27,410	-	0%			54,819	54,819	-	0%	

### Four Corners Charter Schools Actual vs. Budget vs. Forecast Variance Analysis For the Period Ended 12/31/2016

	YTD	YTD		%	\$	Explanation	Annual	Annual		%	\$ Annual
	Actual	Budget	Variance	Variance	YTD Effect	(15% and \$2,000)	Forecast	Budget	Variance	Variance	Effect
Pest Control	957	2,550	1,593	62%			5,100	5,100	-	0%	
Maintenance & Cleaning Supplies	5,384	13,250	7,866	59%			20,198	26,500	6,302	24%	
Building Repairs & Maintenance	164,732	178,552	13,820	8%			359,100	359,100	-	0%	
Equipment Repairs & Maintenance	4,724	1,302	(3,422)	-263%			6,201	6,558	357	5%	
Miscellaneous Expenses	1,138	-	(1,138)	-100%			1,138	500	(638)	-128%	
Total Other Operating Expenses	379,450	343,388	(36,062)	-11%			782,472	748,350	(34,122)	-5%	
Fixed Expenses											
Office Equipment - Leasing Expense	16,156	18,150	1,994	11%			34,306	36,300	1,994	5%	
Property & Liability Insurance	45,412	45,128	(284)	-1%			56,994	73,265	16,271	22%	
Rent Expense	531,865	527,291	(4,574)	-1%			1,063,729	1,054,583	(9,146)	-1%	
Total Fixed Expenses	593,433	590,569	(2,864)	0%			1,155,029	1,164,148	9,119	1%	
TOTAL EXPENSES	3,631,632	3,625,312	(6,320)	0%			7,006,685	7,453,853	447,168	6%	
Operating Surplus/(Deficit)	91,076	132,403	(41,327)	-31%			432,973	255,744	177,229	69%	
Non-Operating Expenses											
Capital Expenditures (NonCap)	11,321	-	(11,321)	-100%			11,321	-	(11,321)	-100%	
Capital Expenditures (Capitalized)	82,654	90,954	8,300	9%			195,984	129,605	(66,379)	-51%	
CHANGE IN FUND BALANCE	(2,899)	41,449	(44,348)	-107%			225,668	126,139	99,529	79%	



# V. FINANCIALS

Osceola County – Quarter 2 Financial Report

☐ Informational

**☒** For Discussion

**⊠** For Action

Four Corners Charter School, Inc.						
<b>Governmental Balance Sheet</b>	Account	<u>OF1</u>	OF2	OF3	OF4	
December 31, 2016	Number	GENERAL	DEBT SERVICE	CAPITAL PROJECTS	SPECIAL REVENUE	Total
ASSETS						
Cash and Cash Equivalents	1110	3,464,571.11	0.00	128,250.00	0.00	3,592,821.11
Investments	1160	0.00	0.00	0.00	0.00	0.00
Taxes Receivable	1120	0.00	0.00	0.00	0.00	0.00
Accounts Receivable	1130	1,737.87	0.00	0.00	0.00	1,737.87
Interest Receivable	1170	0.00	0.00	0.00	0.00	0.00
Due from Reinsurer	1180	0.00	0.00	0.00	0.00	0.00
Deposits Receivable	1210	0.00	0.00	0.00	0.00	0.00
Due from Other Funds	1140	0.00	0.00	0.00	0.00	0.00
Due from Other Agencies	1220	0.00	0.00	0.00	0.00	0.00
Inventory	1150	0.00	0.00	0.00	0.00	0.00
Prepaid Items	1230	0.00	0.00	0.00	0.00	0.00
Total Assets		3,466,308.98	0.00	128,250.00	0.00	3,594,558.98
LIABILITIES AND FUND BALANCES	•					
LIABILITIES						
Salaries, Benefits and Payroll Taxes Payable	2110	0.00	0.00	0.00	0.00	0.00
Payroll Deductions and Withholdings	2170	0.00	0.00	0.00	0.00	0.00
Accounts Payable	2120	806,421.93	0.00	0.00	0.00	806,421.93
Judgments Payable	2130	0.00	0.00	0.00	0.00	0.00
Construction Contracts Payable	2140	0.00	0.00	0.00	0.00	0.00
Construction Contracts Payable-Retained	2150	0.00	0.00	0.00	0.00	0.00
Matured Interest Payable	2190	0.00	0.00	0.00	0.00	0.00
Due to Fiscal Agent	2240	0.00	0.00	0.00	0.00	0.00
Sales Tax Payable	2260	0.00	0.00	0.00	0.00	0.00
Estimated Liability Self Insurance	2270	0.00	0.00	0.00	0.00	0.00
Accrued Interest Payable	2210	0.00	0.00	0.00	0.00	0.00
Deposits Payable	2220	0.00	0.00	0.00	0.00	0.00
Due to Other Agencies	2230	0.00	0.00	0.00	0.00	0.00
Due to Other Funds	2160	0.00	0.00	0.00	0.00	0.00
Deferred Revenue	2410	0.00	0.00	0.00	0.00	0.00
Total Liabilities		806,421.93	0.00	0.00	0.00	806,421.93
FUND BALANCES						
Total Fund Balances	2700	2,659,887.05	0.00	128,250.00	0.00	2,788,137.05
<b>Total Liabilities and Fund Balances</b>		3,466,308.98	0.00	128,250.00	0.00	3,594,558.98

		GENERAL FUND				
Four Corners Charter School, Inc.	OF1	Budget Amounts			Percentage	
Revenue & Expenditures - Budget And Actual	Account	Original	Current	Actual	of Current	
<b>December 31, 2016</b>	Number	1065.80	1065.80		Budget	
REVENUES						
Federal Direct	3100	0.00	0.00	0.00	0.00%	
Federal Through State	3200	0.00	0.00	0.00	0.00%	
State Sources	3300	7,057,228.00	7,060,009.10	3,410,078.63	48.30%	
Local Sources	3400	475.00	475.00	230.56	48.54%	
Total Revenues		7,057,703.00	7,060,484.10	3,410,309.19	48.30%	
EXPENDITURES	Ť					
Current:						
Instruction	5000	5,079,621.54	5,082,402.64	2,542,543.45	50.03%	
Pupil Personnel Services	6100	0.00	0.00	0.00	0.00%	
Instructional Media Services	6200	0.00	0.00	0.00	0.00%	
Instruction and Curriculum Development Services	6300	0.00	0.00	0.00	0.00%	
Instructional Staff Training Services	6400	0.00	0.00	0.00	0.00%	
Instructional Related Technology	6500	0.00	0.00	0.00	0.00%	
Board	7100	5,000.00	5,000.00	5,000.00	100.00%	
General Administration	7200	1,086,725.71	1,086,725.71	526,809.05	48.48%	
School Administration	7300	0.00	0.00	0.00	0.00%	
Facilities Acquisition and Construction	7410	1,063,729.75	1,063,729.75	531,864.88	50.00%	
Fiscal Services	7500	0.00	0.00	0.00	0.00%	
Food Services	7600	0.00	0.00	0.00	0.00%	
Central Services	7700	0.00	0.00	0.00	0.00%	
Pupil Transportation Services	7800	0.00	0.00	0.00	0.00%	
Operation of Plant	7900	0.00	0.00	0.00	0.00%	
Maintenance of Plant	8100	0.00	0.00	0.00	0.00%	
Administrative Tech Services	8200	0.00	0.00	0.00	0.00%	
Community Services	9100	0.00	0.00	0.00	0.00%	
Debt Service	9200	0.00	0.00	0.00	0.00%	
Total Expenditures		7,235,077.00	7,237,858.10	3,606,217.38	49.82%	
Excess (Deficiency) of Revenues Over (Under) Expenditures		(177,374.00)	(177,374.00)	(195,908.19)	110.45%	
OTHER FINANCING SOURCES (USES)						
Long-term Debt Proceeds & Sales of Capital Assets	3700	0.00	0.00	0.00		
Transfers In	3600	385,590.00	322,849.00	0.00		
Transfers Out	9700	0.00	0.00	0.00		
<b>Total Other Financing Sources (Uses)</b>		385,590.00	322,849.00	0.00		
FUND BALANCE						
Net Change in Fund Balance		208,216.00	145,475.00	(195,908.19)		
Fund Balance, July 01, 2016	2800	2,855,795.24	2,855,795.24	2,855,795.24		
Adjustment to Fund Balance	2891	0.00	0.00	0.00		
Fund Balance, June 30, 2017	2700	3,064,011.24	3,001,270.24	2,659,887.05		

		<b>C</b> .	APITAL PROJ	ECTS FUNDS	FUNDS		
Four Corners Charter School, Inc.	OF3	Budget Ar	Percentage				
Revenue & Expenditures - Budget And Actual	Account	Original	Current	Actual	of Current		
<b>December 31, 2016</b>	Number	1065.8	1065.8		Budget		
REVENUES							
Federal Direct	3100	0.00	0.00	0.00	0.00%		
Federal Through State	3200	0.00	0.00	0.00	0.00%		
State Sources	3300	385,590.00	322,849.00	128,250.00	39.72%		
Local Sources	3400	0.00	0.00	0.00	0.00%		
Total Revenues		385,590.00	322,849.00	128,250.00	39.72%		
EXPENDITURES	,						
Current:							
Instruction	5000	0.00	0.00	0.00	0.00%		
Pupil Personnel Services	6100	0.00	0.00	0.00	0.00%		
Instructional Media Services	6200	0.00	0.00	0.00	0.00%		
Instruction and Curriculum Development Services	6300	0.00	0.00	0.00	0.00%		
Instructional Staff Training Services	6400	0.00	0.00	0.00	0.00%		
Instructional Related Technology	6500	0.00	0.00	0.00	0.00%		
Board	7100	0.00	0.00	0.00	0.00%		
General Administration	7200	0.00	0.00	0.00	0.00%		
School Administration	7300	0.00	0.00	0.00	0.00%		
Facilities Acquisition and Construction	7410	0.00	0.00	0.00	0.00%		
Fiscal Services	7500	0.00	0.00	0.00	0.00%		
Food Services	7600	0.00	0.00	0.00	0.00%		
Central Services	7700	0.00	0.00	0.00	0.00%		
Pupil Transportation Services	7800	0.00	0.00	0.00	0.00%		
Operation of Plant	7900	0.00	0.00	0.00	0.00%		
Maintenance of Plant	8100	0.00	0.00	0.00	0.00%		
Administrative Tech Services	8200	0.00	0.00	0.00	0.00%		
Community Services	9100	0.00	0.00	0.00	0.00%		
Debt Service	9200	0.00	0.00	0.00	0.00%		
Total Expenditures		0.00	0.00	0.00	0.00%		
Excess (Deficiency) of Revenues Over (Under) Expenditures		385,590.00	322,849.00	128,250.00	39.72%		
OTHER FINANCING SOURCES (USES)							
Long-term Debt Proceeds & Sales of Capital Assets	3700	0.00	0.00	0.00			
Transfers In	3600	0.00	0.00	0.00			
Transfers Out	9700	(385,590.00)	(322,849.00)	0.00			
<b>Total Other Financing Sources (Uses)</b>		(385,590.00)	(322,849.00)	0.00			
FUND BALANCE							
Net Change in Fund Balance		0.00	0.00	128,250.00			
Fund Balance, July 01, 2016	2800	0.00	0.00	0.00			
Adjustment to Fund Balance	2891	0.00	0.00	0.00			
Fund Balance, June 30, 2017	2700	0.00	0.00	128,250.00			

OSCEOLA COUNTY COMPONENT UNIT	General Fund					
Four Corners Charter School, Inc.	Budget Amounts					
Fiscal Year 2016-2017 Budget Amendment #1-October FTE	Function	2016-17	2016-17 Budget Amendment 1	D:00		
	UFTE	Final Budget 1065.8	1017.39	Difference -48.41	%	
REVENUES						
Federal Direct	3100			0		
Federal Through State & Local	3200			0		
State Sources	3300	7,057,228	6,726,583	(330,645)	-4.69%	
Local Sources	3400	475	475	0	0.00%	
Total Revenues		7,057,703	6,727,058	(330,645)	-4.68%	
EXPENDITURES						
Current:						
Instruction	5000	5,079,622	4,691,065	(388,557)	-7.65%	
Pupil Personnel Services	6100			0		
Instructional Media Services	6200			0		
Instruction and Curriculum Development Services	6300			0		
Instructional Staff Training Services	6400			0		
Instruction Related Technology	6500			0		
Board	7100	5,000	5,000	0	0.00%	
Administration Fees:				0		
District Holdback Fee	7201	33,108	82,645	49,537	149.63%	
Charter Holder	7202			0		
Management Company	7203	1,053,618	996,591	(57,027)	-5.41%	
Other	7204			0		
School Administration	7300			0		
Facilities Acquisition and Construction	7400	1,063,730	1,063,730	0	0.00%	
Fiscal Services	7500			0		
Food Services	7600			0		
Central Services	7700			0		
Pupil Transportation Services	7800			0		
Operation of Plant	7900			0		
Maintenance of Plant	8100			0		
Administrative Technology Services	8200			0		
Community Services	9100			0		
Debt Service: (Function 9200)				0		
Retirement of Principal	710			0		
Interest	720			0		
Dues, Fees and Issuance Costs	730			0		
Miscellaneous Expenditures	790			0		
Capital Outlay:				0		
Facilities Acquisition and Construction	7420			0		
Other Capital Outlay	9300	7.225.077	6 020 021	(206.047)	126.560/	
Total Expenditures	-	7,235,077	6,839,031	(396,047)	136.56%	
Excess (Deficiency) of Revenues Over (Under) Expenditures		(177,374)	(111,972)	65,402	131.88%	
OTHER FINANCING SOURCES (USES)	2520					
Loans Incurred	3720			0		
Proceeds from the Sale of Capital Assets	3730			0		
Loss Recoveries	3740			0		
Proceeds of Forward Supply Contract	3760			0		
Special Facilities Construction Advances	3770	222 040	204 225	(29, (14)	11.060/	
Transfers In	3600	322,849	284,235	(38,614)	-11.96%	
Transfers Out	9700	222 940	204 225	ŭ	11.060/	
Total Other Financing Sources (Uses)		322,849	284,235	(38,614)	-11.96%	
SPECIAL ITEMS						
EVTD A ODDINA DV ITEMO				0		
EXTRAORDINARY ITEMS						
Not Change in Fund Dalamas	-	1 4 5 4 7 5	170.070	26.700	10 /10/	
Net Change in Fund Balances	2000	145,475	172,263	26,788	18.41%	
Fund Balance - Beginning of Year	2800	2,323,817	2,855,795	531,978	22.89%	
Adjustment to Fund Balance Fund Balance - End of Year	2891 2700	2,469,292	3,028,058	Ü	22.63%	
Fund Datance - End of 1 cal	2700	2,409,292	3,028,038	Page 555685666	22.03%	

OSCEOLA COUNTY COMPONENT UNIT	Capital Outlay						
Four Corners Charter School, Inc.	OF3	Budget Amounts					
Fiscal Year 2016-2017 Budget Amendment #1-October FTE	Function	2016-17	2016-17 Budget				
riscai Teai 2010-2017 Duuget Amendment #1-October FTE	UFTE	Final Budget	Amendment 1	Difference	0/		
REVENUES	UFIE	1065.8	1017.39	-48.41	%		
Federal Direct	3100			0			
Federal Through State & Local	3200			0			
State Sources	3300	322,849	284,235	(38,614)	-11.96%		
Local Sources	3400	322,019	201,233	0	11.7070		
Total Revenues	0.00	322,849	284,235	(38,614)	-11.96%		
EXPENDITURES		,-		(= =,== 1)	221, 0, 0		
Current:							
Instruction	5000			0			
Pupil Personnel Services	6100			0			
Instructional Media Services	6200			0			
Instruction and Curriculum Development Services	6300			0			
Instructional Staff Training Services	6400			0			
Instruction Related Technology	6500			0			
Board	7100			0			
Administration Fees:							
District Holdback Fee	7201			0			
Charter Holder	7202			0			
Management Company	7203			0			
Other	7204			0			
School Administration	7300			0			
Facilities Acquisition and Construction	7410			0			
Fiscal Services	7500			0			
Food Services	7600			0			
Central Services	7700			0			
Pupil Transportation Services	7800			0			
Operation of Plant	7900			0			
Maintenance of Plant Administrative Technology Services	8100 8200			0			
Community Services	9100			0			
Debt Service: (Function 9200)	9100			U			
Retirement of Principal	710			0			
Interest	720			0			
Dues, Fees and Issuance Costs	730			0			
Miscellaneous Expenditures	790			0			
Capital Outlay:	170			Ü			
Facilities Acquisition and Construction	7420			0			
Other Capital Outlay	9300			0			
Total Expenditures		0	0	0			
Excess (Deficiency) of Revenues Over (Under) Expenditures		322,849	284,235	(38,614)	-11.96%		
OTHER FINANCING SOURCES (USES)				,			
Loans Incurred	3720			0			
Proceeds from the Sale of Capital Assets	3730			0			
Loss Recoveries	3740			0			
Proceeds of Forward Supply Contract	3760			0			
Special Facilities Construction Advances	3770			0			
Transfers In	3600	<del></del>		0			
Transfers Out	9700	(322,849)	(284,235)	(38,614)	11.96%		
Total Other Financing Sources (Uses)		(322,849)	(284,235)	(38,614)	11.96%		
SPECIAL ITEMS							
EXTRAORDINARY ITEMS							
Net Change in Fund Balances		0	0	0			
Fund Balance - Beginning of Year	2800	0	0	0			
Adjustment to Fund Balance	2891		-				
Fund Balance - End of Year	2700	0	0	Page 56 of 56 0			